RISD MUSEUM

Virtual Visit:

Zita, 1972 and Round Blue/Green Vessel, 2015






Lynda Benglis, *Zita*



Shari Mendelson, Round Blue/Green Vessel



Lynda Benglis


Zita from the Sparkle Knot series
1972



Zita



Lynda Benglis








Shari Mendelson Round Blue/Green Vessel 2015





Roman, Glass Bottle, 2nd-3rd century CE

Roman, Glass Pitcher, 100s CE









Shari Mendelson





Materials: Cotton cloth, aluminum screen, plaster, acrylic paint and glitter



Shari Mendelson, Round Blue/Green Vessel

Materials: Plastic bottle pieces, hot glue, resin, acrylic polymer and paint

Make a sculpture
 out of materials you
 find in your house
 A sculpture

Get inspired by Lynda Benglis and Shari Mendelson!



















We would love to hear from you!

Your teacher or you can share your work with us at teachers@risd.edu.

Tag us in your art & design-inspired projects with:

#RISDMuseum #museumfromhome #TeachingwithArt

More activities + resources on risdmuseum.org including this lesson on Lynda Benglis's *Zita*:

—Teaching Notes: <u>Artists' Ideas, Materials and Process</u>, page 21



Credits

Lynda Benglis, Zita, 1972. Mary B. Jackson Fund.

Shari Mendelson, Round Blue/Green Vessel, 2015. Helen M. Danforth Acquisition Fund.

Photo of Lynda Benglis: Copyright 2011 Nancy R. Schiff

Workshop on Teaching with Contemporary Art, November 2014.

Roman, Glass Bottle, 2nd-3rd century CE. Gift of Mr. Albert E. Southwick.

Roman, Glass Pitcher, 100s CE. Gift of Mr. Albert E. Southwick.

Plastic bottle photo: Wikimedia commons.

Photo of Shari Mendelson. Photographer unknown.

Photo of person sculpting: RISD Museum.

Materials found at home and used to make a sculpture.